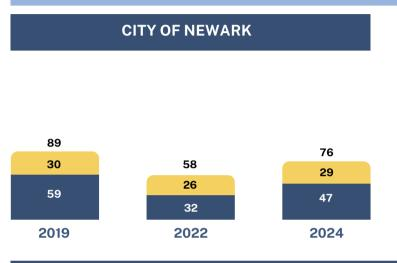
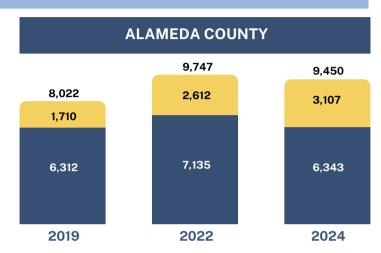


CITY OF NEWARK

HOMELESS CENSUS & SURVEY 2024 EXECUTIVE SUMMARY

Every 2 years, communities conduct counts of people experiencing both sheltered and unsheltered homelessness. The 2024 Alameda County Point-in-Time (PIT) Count was a community-wide effort conducted on January 25, 2024. The snapshot below includes people enrolled in shelter projects in Newark on the night of January 24th and those interviewed or observed as experiencing unsheltered homelessness in the early morning hours of 1/25/24.

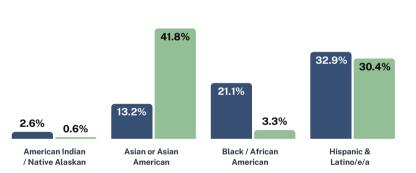


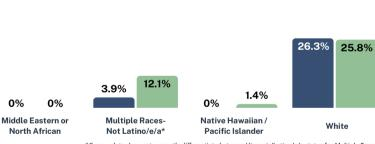


RACE IDENTITIES COMPARED TO GENERAL POPULATION

General Population

PIT





*Census data does not currently differentiate between Hispanic/Latino/a/e status for Multiple Races

GENDER IDENTITIES

*Additional Gender Identities 2.6% Man 51.8% Man 73.7% Woman 48.2% Woman 23.7% (*Please note the US Census only provides data for Male and Female gender categories)

AGE RANGES

